Class Times and Location (F2F) Mo, Wed, Fri, 2: 00 to 2:50 pm

Building: Lake Huron Hall (LHH) 102

#### GRAND VALLEY STATE UNIVERSITY

## Infancy and Early Childhood Development - PSY 305, Section 1

Instructor Dr. Maouene

Office AuSable Hall, room 2213

Email: maouenej@gvsu.edu

Web: <a href="http://www.gvsu.edu/psychology/josita-maouene-159.htm">http://www.gvsu.edu/psychology/josita-maouene-159.htm</a>

**Office Phone:** 616-331-3369

Teaching assistant: Michelle Arandela

Pronouns: she/her/hers

Email: arandelm@mail.gvsu.edu

#### **OFFICE HOURS:**

Drop in Mo & Fri 1.00 to 1.45pm or by appointment

Blackboard Course site:

https://lms.gvsu.edu/ultra/course

Blackboard Student Mobile App: Go to the app store. Download the Blackboard Ultra app. It will ask
you to accept the conditions and go through a process of multifactor authentication
<a href="https://services.gvsu.edu/TDClient/60/Portal/KB/ArticleDet?ID=5303">https://services.gvsu.edu/TDClient/60/Portal/KB/ArticleDet?ID=5303</a>

### **COURSE DESCRIPTION**

This course is designed to provide students with an examination of human development from a psychological perspective focusing on the period of infancy and early childhood. Changes in the areas of physical, cognitive, and social/emotional development will be discussed perspectives on cultures and diversity are integral to this class. Upon successful completion of this course students will be able to (a) describe general issues and findings in early childhood development (b) critically evaluate research, concepts and theories in the field, and (c) apply these findings to the history of your own development reported in a journal and (d) increase your curiosity and knowledge by asking and answering questions about early childhood in the discussion forum.

#### **PSY 101 prerequisite**

This course is subject to the GVSU policies listed at http://www.gvsu.edu/coursepolicies

#### Required Accounts, and Supplies

- 1) Tophat (software account) for in-class polling and exams
- 2) Phone, ipad or tablet or laptop for in-class questions

Below all the details:

#### **TEXTBOOK in TOPHAT**

Dr. Maouene | PSY 305|Winter 2024

Siegler, Deloache, Eisenberg & Saffran (4<sup>rd</sup> Edition, 2014), How Children Develop. Worth Publishers.

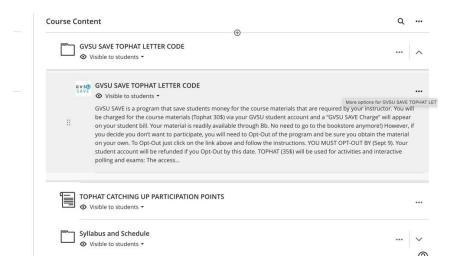
## **TOPHAT**

We will start using Tophat the first day of class! Your slides, textbook, polling questions and exams will be on there!

- TOPHAT (35\$) will be used for activities and interactive polling and exams: The access is through the GVSU SAVE program. It means you do not need to go through the library to get it. You will need either a laptop, a smartphone, or a tablet.
- Your course is participating in the GVSU SAVE program. This means your course material will be delivered to you via a link on the course's Blackboard page. The course is now live for the semester and you may access your course material at this time. You should have received a "Welcome Email" from Verba/VitalSource that explains the GVSU SAVE program. You have been charged for your course material on your GV student account. The deadline to opt-out of the SAVE program is **Friday**, **Jan. 19** for a normal 15-week courses. Please be aware, if you opt-out you will be responsible for purchasing the required course material on your own. For the instructions to opt-out, and more information about the program visit the GVSU SAVE website at: <a href="https://lakerstore.gvsu.edu/gvsusave">https://lakerstore.gvsu.edu/gvsusave</a>

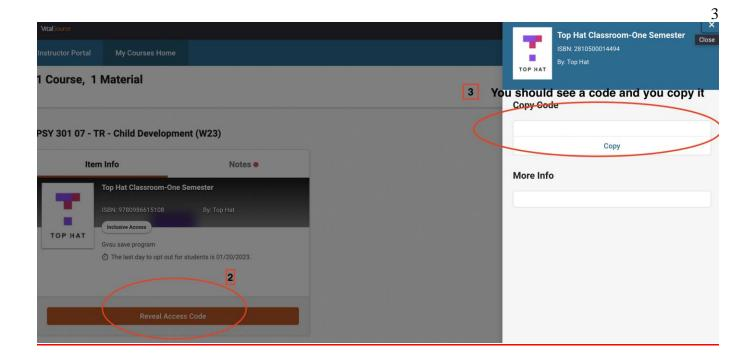
The procedure: there are two codes you will need: the GVSU SAVE PROGRAM CODE (letters) and the TOPHAT JOIN CODE (numbers)

# **STEP 1** Getting the GVSU SAVE PROGRAM CODE Go on to your PSY 305 class on Bb, click on the GVSU TOPHAT LETTER CODE.



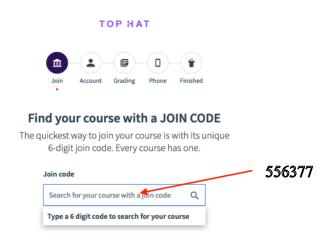
#### STEP 2

Click on the reveal access code. It will open a window on the right. A **letter code** will appear. Copy it. Below, in the more info box, you will see the url for your class on Tophat, click on it.



#### STEP 3

Then on the registration page of Tophat, enter the joint code with six digits: 556377 (see below) and create an account.



STEP 4

Then select (not the free trial option, not the credit card option) the Redeem button and enter the code you copied with the letters for registration (from above on Bb blue frame)!

#### TOP HAT



#### • How to Get in Touch with **TOPHAT SUPPORT**

Should you require assistance with Top Hat at any time, due to the fact that they require specific user information to troubleshoot these issues, please contact their Support Team directly by way of email (<a href="mailto:support@tophat.com">support@tophat.com</a>), the app support button, or by calling 1-888-663-5491.

# The Tophat app url is: https://app.tophat.com/e/556377

\*\*\*\*\*\*\*

#### SPECIFICS TO THE DELIVERY OF THE COURSE

**Methods of Instruction:** Instructional strategies will include interactive slides with polling through TOPHAT, interactive videoclips, an individual journal, questions and discussion posts, an extra credit opportunity and 3 review sessions.

**Groups.** You will be asked to work with your neighbors, and answer polls and discussion questions through TOPHAT during activity and slide times throughout the entire course.

#### 

- Study the concepts each week and read the examples from "How children develop" (on Tophat).
- Come to class and answer the questions on Tophat!
- Apply the concepts in your journal.
- Keep up with your discussion posts!

- **Take Good Notes**: Fill-out your slides with notes, and make note of examples. <u>Additional lecture notes</u> will be essential when you study for the exams.
- Take notes on the video clips and review them as these will appear in the exams.
- Ask for Office Hours early.
- Come to or do the reviews.
- Take the extra credit opportunity offered.
- Catch up participation points if you missed a lecture.
- Create 3 well organized hand-written note cards for each exam.

## Structure of the class

The whole session is divided in **three units of 5 weeks each**:

UNIT 1: **Historical foundations and methods, Prenatal and Neural development**, concepts chapters 1, 2 (partial), 3 (partial).

UNIT 2: **Cognitive Development** and its relation to motor and perceptual development, theories and concepts chapters 2 (partial), 4 (partial), 5, 6 (partial).

UNIT 3: **Social and emotional development**, theories and concepts, chapters 9 (partial), 10 (partial), 11 (partial), 12 (partial) The class is organized around weekly modules including the weekly assignments (15 of them).

Each module has approximately the same structure:

- 1) Learning objectives
- 2) Module requirement
- 3) Journal entries
- 4) Q&A discussion posts

## **Requirements**

All the Assignments can be accessed through Bb weekly.

#### **Assignments**

Each week includes weekly reading, learning the concepts from the textbook, biweekly posts on the discussion board alternating with biweekly journal entry. The deadline for the weekly assignments is set at Sunday 11.59pm.

Monday is a grace period, which means that if something unexpected occurred during the week-end, you can do your homework on Monday without any deduction of points. After that I apply the rule of a max of 15% of deduction for lateness.

Journal entries: The semester long project is a Developmental (Auto)biography or DAP. It consists of a series of journal entries, of 350-500 words. You find the assignment on Bb each week, click "Journal entry week 1" for the first one! You have two possibilities to upload your entry: either you type directly in the submission box or you write your entry on a word doc and you upload it through the browser button. You are welcome to upload pictures and to humor me!

It is a reflection on your development from 0 to 5, with the integration of **5 concepts** of your choice based on the concepts of the week. You will be asked to report anecdotes, memories on different milestones of your development or that of a person you care for. Two attempts at uploading. Each journal is worth 10 pts. **6 journals** so 60 pts.

- 1 point will be deducted if the word count is missing at the end of your journal entry.
- If you forget to highlight or bold or CAPITALIZE the 5 concepts, a zero will be entered until you reupload the journal entry following the required format.
- If you don't **follow the instructions**, a zero will be entered until you reupload the journal entry. A **deduction of max 15%** may apply.
- The journal entries are due by Sunday midnight. Monday is a grace day. Catch up possible during the whole semester. Final deadline Monday of final week. 15% deduction maximum.
- If documentation is sent to the professor to explain the situation (~valid excuse), the 15% deduction will be forfeited.

#### **Forum Discussion:**

There will be six of those. Worth 10 pts each. A total of **60 pts. An example of a question and a reply are given on the Bb under discussion, starting week 2.** 

- Every time you have a discussion activity throughout the semester, you will need to create one **question** and **one response to a peer**.
- The prompt will always be the same: What are you curious about early childhood development?
- It can be on the material or anything you are wondering about.
- The goals are to work on your curiosity, develop your scientific habit to reference your writing, and get a sense of the interest others as well as mutual growth.
- I. Your question
- This question needs to show some elaboration (150 words or more), which means you start with
- 1) Your experience then
- 2) Mention the results you found from literature
- 3) Specify the word count in the post
- 4) Add the link to a scientific publication (blogs, magazines or random websites won't do). The reference must be recent (not before 2010).
- II. The reply to a peer's question:
- This reply needs to show some elaboration (150 words or more), which means you start with
- 1) Your **experience** then
- 2) Mention the **results** you found from literature
- 3) Specify the word count in the post
- 4) Add the link to either a scientific publication, a book or an institutional webpage (magazines or random websites won't do).

#### **Assessment**

- Question= 5pts. If a reference is missing, 1 pt deduction. If results are missing, 1.5 pt deduction. If reference is not a scientific article, 1.5 deduction. If reference is older (before 2010), 1 pt deduction.
- Reply to a peer = 5pts, if your reply is just an opinion, worth 1-2 pts total. If a reference is missing 1.5 pt deduction. If results are missing, 1.5 pt deduction. If reference is not a scientific article, 1.5 deduction.
- You can always edit if you missed the word count or the reference (2nd attempt).
- Due Sunday midnight. Monday is a grace period. It will say late but Bb will let you do it. Max 15% deduction for lateness.
- Catch up possible until day Monday of final week.

#### In-class participation Tophat

I will propose polls and activities in each class, either individually or in groups

Tophat has a grading system attributing automatically ½ pt for trying and ½ pt for correctness for questions and 1pt for discussion questions. The maximum of points (undetermined as of yet) will amount to ~20% of your grade Dr. Maouene | PSY 305|Winter 2024

for in-class participation for a total of **60 pts.** I will report your scores on Bb after each exam.

Tophat has also its own gradebook you can check all the time. Due by Sunday midnight. Monday is a grace period.

- The week of each exam you have a second chance to catch up the missing participation points (unit 1 and 2).
- For unit 3, the deadline for catching up is set to Monday of the final week.
- The caching up period will close at the end of the unit the classes were missed unless extraordinary circumstances.

#### Exams

All 3 Exams will be taken through Tophat in class. A code will be given to you right before the exam.

There will be 3 exams, non-cumulative, 40 MCQ, worth 40 pts on the textbook content and lecture slides.

• 3 index cards 3 by 5 inches hand-written only both sides are allowed for each exam.

#### Make up

• If you should have a legitimate reason for missing an exam, you are expected to let me know before the exam (email), unless unforeseeable circumstances, so a make-up exam can be arranged. Provide documentation whenever possible. I reserve the right to refuse to let you make up an exam if I judge that your excuse is not acceptable.

#### Attendance

- Attendance will be taken **through Tophat** every time you log-in but **will not count** as a grade. I use the attendance for an administrative purpose as I am required by the Registrar's office to provide an exact date of the last class a student attended in certain cases.
  - I also use the attendance to check who needs to catch up.
- However, there is a direct relationship between participation and your grade. If you miss class, and you don't catch up, your grade will be negatively impacted.
- See the university's attendance (gvsu.edu/s/XZ) policy in the online catalog for more information.

Students are responsible for material, announcements, and learning activities covered in class. Obtain lecture notes from a classmate if you miss class. You can communicate with classmates electronically via email through blackboard email.

#### Recap

Item	Number	Points or %	Total
Individual and Group participation, polls and in-class activities through Tophat	Every class	60	~20%
Journal on BB worth 10 pts	6	60	~20%
Discussion posts worth 10pts	6	60	~20%
3 Exams on <u>Tophat</u> non-cumulative 40MCQ	3	120	~40%

#### Total 300 pts

#### Extra credits

I make it a practice to give 1 extra credit opportunity no more. It will happen once in class. It will be worth **10 pts.** No other opportunities will be offered.

You get either the 10 pts for all concepts explained or zero point for that essay. If you give a partial guided essay, don't expect any point (it is an all or nothing).

Your grade will be determined using the standard campus grading scale shown below:

Your grade will be determined using the standard campus grading scale sho

94 – 100% A 80 – 83.99% B-90 – 93.99 % A- 77 – 79.99% C+ 87 – 89.99% B+ 74 – 76.99% 84– 86.99% B 70 – 73.99% C-

Note: At end of the semester, no round up to the next grade is to be expected if students have not taken the extra opportunity offered.

## TENTATIVE COURSE SCHEDULE

Date	Торіс	Assignments due that week by Sunday midnight unless otherwise stipulated
	UNIT 1: What is development? Historical foundations Methods prenatal and neural development, birth and the newborn	
Week 1		
Mo Jan 8	Admintrivia	
Wed Jan 10	What is development?	textbook chap. 1 pp. 2-22. Study the related key terms pp. 37 + <b>Journal 1</b>
Fri Jan 12	Historical Foundations	
Week 2		
Mo Jan 15	MLK Day	No class
Wed Jan 17	Research Methods in Development	textbook chap. 1, pp. 22-36. Study the key terms p. 37
Fri Jan 19	Prenatal development I  OPT out SAVE deadline!	textbook chap. 2, pp. 39-50. Study the key terms p. 83 + <b>Discussion #1</b>
Week 3		
Mo Jan 22	Prenatal Development II	textbook chap. 2, pp. 50-56. Study the key terms p. 83

Wed Jan 24	Prenatal Development III Hazards	textbook chap. 2, pp.56-66 Study the key terms p. 83
Fri Jan 26	Birth	Textbook chap. 2, pp.66-69. Study the key terms p. 83 + <b>Journal 2</b>
Week 4		
Mo Jan 29	the Newborn	textbook chap. 2, pp. 70-82. Study the key terms p. 83
Wed Jan 31	The Newborn	
Fri Feb 2	Brain Development I	textbook chap. 3 pp. 106-114. Study the key terms p. 127+ <b>Discussion # 2</b>
Week 5		
Mo Feb 5	Brain development II	Tetxtbook chap. 3, pp. 114-118. Study the key terms p. 127
Wed Feb 7	Review exam unit 1	Review: Concepts to review are listed on the exam checklist on BB
Fri Feb 9	Exam 1 40 multiple-choice-questions	Chap.1, 2, 3(partial) and study the key terms p. 37 and p. 83. 3 note cards handwritten 3x5 i allowed.
Week 6	UNIT 2 COGNITIVE DEVELOPMENT: Cognitive Theories and relations to motor activity and our senses (perception)	
Mo Feb 12	Piaget I (0 to 6)	textbook chap. 4 pp. 129- 135. Study the key terms p. 169
Wed Feb 14	Piaget II	textbook chap. 4 pp. 135- 155. Study the key terms p. 169
Fri Feb 16	Piaget III	+ Discussion #3
Week 7		
Mo Feb 19	Dynamic systems Theories (Thelen & Smith) Kicking, reaching, walking	textbook chap. 4, pp. 161-167 + <b>pdf</b> Study the key terms p. 169
Wed Feb 21	AN EXTRA CREDIT opportunity on the application of DST concepts in class 11 concepts applied to a skill you have learned as a young child: Use the 11 concepts from the pdf on DST and the Bb slides	Slides+ pdf on DST

Fri Feb 23	<b>Theories of social and cultural</b> influences on <b>Cognitive Development</b> Vygotsky, Rogoff, Tomasello chap. 4	textbook chap. 4, pp.155-161. Study the key terms p. 169 + <b>Journal 3</b>
Week 8		
Mo Feb 26	Infancy I Perception : vision and multimodal perception	textbook chap.5 pp.171-188. Study the key terms p. 213
Wed Feb 28	Infancy II Sensory-Motor development together with emotional and cognitive development: Fear of height, Handrail (Adolph)	textbook chap. 5 pp.188-198. Study the key terms pp. 213
Fri March 1	Infancy III Learning about the physical world (Baillargeon)	textbook chap. 5 pp.198-213. Study the key terms p. 213 + <b>Discussion # 4</b>

	Week 9	Spring Break
Week 10		
Mo March 11	Symbolic development	textbook chap. 6 pp.252-255. Study the key terms p.257
Wed March 13	Language Development I	textbook chap. 6 pp. 215-247. Study the key terms p.257
Fri March 15	Language development II	textbook chap. 6 pp. 215-247. Study the key terms p.257
		+Journal 4
Week 11		
Mo March 18	Conceptual development	textbook chap. 7 pp. 294-295 Study the key terms p. 295
Wed March 20	Conceptual development /review	
Fri March 22	Exam Unit 2 40 multiple-choice-questions	Review slides on Tophat chap.4 (partial), 5 (partial), chap. 6 (partial), chap. 7 (partial) 3 note cards handwritten 3x5 i allowed.
Week 12	UNIT 3 SOCIAL AND EMOTION DEVELOPMENT	NAL
Mo March 25	Theories of social development	
Wed March 27	Theories of social development	textbook chap. 9 pp. 339-369 Study the key terms p.381
Fri March 29	Emotional Development I	textbook chap. 10 pp. p.384-394 Study the key terms p. 42

## +Discussion #5

Week 13	SOCIAL AND EMOTIONAL DEVELOPMENT	
Mo Apr 1	Emotional development II	
Wed Apr 3	Temperament	textbook chap. 10 pp. 402-410 Study the key terms p.423
Fri Apr 5	Parenting style I	textbook chap. 12 pp. 472-475 Study the key terms p.507 + <b>Journal 5</b>
Week 14		
Mo Apr 8	Parenting style II	
Wed Apr 10	Self	textbook chap. 11 pp. 439-442 Study the key terms p.465
Fri Apr 12	Attachment I	Discussion # 6 with conclusion on that activity
Week 15		
Mo Apr 15	Attachment II	textbook chap. 11 pp. 425-439 Study the key terms p. 465
Wed Apr 17	Attachment III	
Fri Apr 19	Review session	Journal 6 with conclusion on that
		activity
Week 16		
	Exam unit 3, 40 MCQ on slides unit 3 (social-	Same classroom
	emotional development)	Concepts are listed on the exam
	non cumulative	checklist on BB
		3 note cards handwritten 3x5 i allowed.
		Exam: Wednesday, April 24, 2pm - 3:50 pm

Grand Valley maintains a Religious Inclusion Policy (<u>PC 9.6</u>) that commits the university to accommodate religious and faith observances and holidays for students, faculty and staff members. Please let me know as soon as possible if I need to make arrangements.

### **Required Technology**

Besides Blackboard (Bb), you must also have access to the following:

- If you are not familiar with Blackboard: <a href="https://www.gvsu.edu/elearn/help/blackboard-student-help-2.htm">https://www.gvsu.edu/elearn/help/blackboard-student-help-2.htm</a>
- High-speed internet access
- Computer with sound card and speakers (in order to watch videos); operating system that meets current Blackboard browser requirements.
- Microsoft Word & a program that reads pdf file
- Video camera & microphone (built into computer or external); an iPad, iPhone, or Android device may suffice
- A more complete list of technology : <a href="https://www.gvsu.edu/online/technology-requirements-for-onlinehybrid-courses-8.htm">https://www.gvsu.edu/online/technology-requirements-for-onlinehybrid-courses-8.htm</a>

If you do <u>not</u> have access to the technology you need for this course (or your other courses), please contact the financial aid office ASAP as there are some university resources available to assist you: https://www.gvsu.edu/financialaid/financial-hardship-requests-226.htm

- You will need to be able to open PDF files and can find links to download this from the "Online Orientation" (http://www.gvsu.edu/online) or from the GVSU IT website.
- The standard GVSU word processing program is Word, and that is what I will use. Word documents in the course site are as posted as .docx or .doc.
- If this is not compatible for what you have access to, please let me know. I prefer documents submitted to me as Word documents, and will not accept incompatible programs (if you are unsure, please save your document as rich text format (.rtf) or send me a "test" document to make sure that we are compatible. Contact me if you have any questions or concerns.

As a GVSU student, you have access to Microsoft Office 365 for free. You will find the information on how to access this at https://www.gvsu.edu/it/gvsu-softwarehardwareapps-69.htm

• Contact me if you have any questions or concerns.

If you are new to online learning, check:

 $\underline{https://www.gvsu.edu/online/what-to-expect-from-an-online-or-hybrid-7.htm}$ 

and

https://www.gvsu.edu/online/are-you-ready-for-online-learning-5.htm

and

https://www.gvsu.edu/online/essential-skills-for-online-learning-14.htm

#### **Class Policies**

#### **GVSU** Email and Course Communications

Students are responsible for all communications sent via Blackboard and to their GVSU email accounts. GVSU student email can be accessed by visiting: mail.gvsu.edu and Blackboard at: mybb.gvsu.edu

#### Social Media, Cloud Accounts, and Privacy

As an emerging professional, your online persona and "personal brand" is important.

Under <u>FERPA</u> (www.gvsu.edu/registrar/ferpa-access-to-student-records-21.htm), as a student, your educational records are considered confidential. If you have any concerns about privacy, please contact the instructor immediately. Also please note that all course communications will fall under the Student Code of Conduct and Academic Integrity policies referenced below.

#### Grades

Scores are posted in Blackboard as soon as possible after the due date. To see scores and detailed grading feedback, click "My Grades" from the Blackboard course main navigation.

#### Assignments and Assessments

Each student is required to complete all learning activities by the due date deadline, as indicated in the syllabus and in the Launchpad calendar.

No assignments are accepted via email, unless discussed otherwise with the professor.

There are <u>several available computer labs</u> (gvsu.edu/it/lab-hours-66.htm) available for you to complete course work. Note: GVSU Lab Assistants are not tutors, however, they are available to help with lab computer issues. Your instructor is available to help with assignment questions.

#### **University Policies**

Registrar - Last Day to Drop

Last day to drop with a "W" is March 22 by 5pm Students must initiate drop through Registrar (gvsu.edu/registrar/course-withdrawals-6.htm).

**Incomplete:** Under special circumstances, a grade of Incomplete (I) can be granted. See me as soon as possible to arrange this, and to provide me with written documentation of why the course could not be completed. Note that an Incomplete grade must be completed by the end of the next academic semester, or is automatically converted to an F. An Incomplete will not be given for falling behind in the course or wanting to repeat the course for a better grade.

#### **Disability Support Resources**

If you need accommodations because of a learning, physical, or other disability, please contact your instructor and <u>Disability Support Resources</u> (gvsu.edu/dsr/) at 616.331.2490.

<u>Assistive technology computers</u> are available in many GVSU computer labs (gvsu.edu/dsr/accessible-computer-labs-68.htm). Also, Blackboard has a <u>commitment to accessibility statement</u> (blackboard.com/accessibility.aspx) providing information about accessibility in all of their products.

#### Student Code of Conduct

## Standards of conduct <a href="http://www.gvsu.edu/conduct/">http://www.gvsu.edu/conduct/</a>

are established in order to generate an atmosphere in which the goals and objectives of the institution can flourish. Individual rights can only be ensured with acceptance of individual and group responsibilities and respect for the rights of others. Individuals attending GVSU automatically place themselves under the applicable rules and regulations of the institution.

#### **Accommodations for Non Native Speakers of English**

If there is any student in this class who is in the process of learning English as a second language, please contact Dr. Maouene so that she can develop a plan to support your learning.

### Respect

Communication with your instructor is good. Communicating with other members of the class is good. We will maintain a respectful atmosphere in the classroom for all scholars regardless age, gender, sexual orientation, ethnicity, disabilities. If you experience a lack of respect at any point, please contact your professor.

Cell phones rings should be silenced during class time.

Quiet food is ok.

#### **Academic Integrity**

All course assignments, learning activities, and assessments, are to be authored and completed individually, by the student themselves. Failure to be able to correctly cite, explain and defend your submissions is an indication that it is not your work. While assisting another student in learning is part of the academic process, completing the assigned work as a team or group effort (with the exception of group projects as assigned by the instructor) is not allowed and will be considered Academic Dishonesty. No Academic Dishonesty will be tolerated and such activity may result in failure of a specific assignment, an entire course, or, if flagrant, dismissal from Grand Valley. For further information see the Student Code, and the consequences include penalties established by <a href="GVSU's Academic Integrity">GVSU's Academic Integrity</a> policy (gvsu.edu/conduct/academic-integrity-14.htm).

#### Campus Emergencies

In case of fire, immediately proceed to the nearest exit during a fire alarm. Use a staircase, not an elevator. To sign up for campus emergency alerts and to access more information, please visit the <a href="https://gvsu.edu/emergency">GVSU Emergency website</a> (gvsu.edu/emergency).

Furthermore, if you have a disability and think you will need assistance evacuating this classroom and/or building in an emergency, please make me aware so that the university and Your professor can develop a plan to assist you.

#### **Learning Resources**

See the "Help & Support" section of Blackboard for help with using Blackboard; a link to the Blackboard Student Mobile App and Blackboard IM; GVSU computer lab hours and locations; GVSU IT HelpDesk (gvsu.edu/it/helpdesk/); accessibility and Disability Support Resources (gvsu.edu/dsr/)

A link to RETENTION RESOURCES in blackboard with the different support services available to students will be there all semester.

**Meijer Writing Center:** To assist you with any writing project, at any stage of your writing process. The center's well-trained peer consultants can help you to brainstorm ideas, organize content, integrate research, polish a draft, and correctly document sources. Make an appointment or visit during drop-in hours. Visit <a href="http://www.gvsu.edu/wc/">http://www.gvsu.edu/wc/</a>

or Call 331-2922.

**SASC Tutoring Center**: Need help understanding your course content or writing a paper? Want to learn more efficient study strategies? SASC Tutoring Center can assist with most courses and academic writing assignments. Visit <a href="http://www.gvsu.edu/tc/">http://www.gvsu.edu/tc/</a> for the most current information on services, hours, and locations.

## Changes to the Syllabus

The instructor reserves the right to change the contents of this syllabus. Students will be given notice of relevant changes in class, through a Blackboard announcement or email.

Event	Date
Registration Drop and Add	March 20 - January 12
Payment Deadline	December 15 by 5:00 pm
Classes Begin	January 8
100% Tuition Refund Deadline	January 12 by 5:00 pm
Last Day to Add, Register, or Pay	January 12 by 5:00 pm
Martin Luther King, Jr. Day Recess	January 15
Credit/No Credit Deadline	February 2 by 5:00 pm
75% Tuition Refund Deadline	February 2 by 5:00 pm
Mid-term Evaluations	February 19-23
Mid-term Grades Due from Faculty	February 27 by 12:00 pm
Mid-term Grades Available to Students	February 29
Spring Break	March 3-10
Withdraw with a "W" Grade Deadline	March 22 by 5:00 pm
Examination Week	April 20-27
Classes End	April 20
Commencement	April 26-27
Semester Ends	April 27

Event	Date
Grades Due from Faculty	April 30 by 12:00 pm
Grades Available to Students	May 1

The posted refund deadlines apply to courses that meet the entire semester/session. Classes that meet for only part of the session/semester have different refund deadlines. Those refund deadlines can be found by using the <a href="mailto:searchable-course-schedule">searchable-course-schedule</a> or by contacting the Registrar's Office at (616) 331-3327 or email <a href="mailto:regdept@gvsu.edu">regdept@gvsu.edu</a>.

For any course, the credit/no credit deadline is the same as the 100% tuition refund deadline for that course.

Tuition refunds are based on the difference between the amount paid and the amount due for credits remaining after courses are dropped. The block tuition rate may result in a smaller or no refund being available for dropping a course. The <u>Tuition Refund Calculation page</u> has additional information and examples. Please contact the Registrar's Office for more information.

Visit our <u>calendars page</u> for past and future semester dates and a printer-friendly version of the registration calendar.

Grand Valley State University offers students the ability to take <u>15 credits for the same cost</u> as 12 credits.